Layers of possibilities







Results of the KGHM Group for the first quarter of 2022

Warsaw, 12-13 May 2022

Cautionary Statement

This presentation was prepared by KGHM Polska Miedź S.A. (KGHM). The presentation is strictly of an informational nature and should not be construed as containing investment advice. The users of this presentation are solely responsible for their own analysis and assessment of the market situation and of the potential future results of KGHM based on the information contained in this presentation. The presentation is not, and should not be construed to be, an offer to sell, or to submit an offer to purchase, any of the securities of KGHM. The presentation is also neither in whole nor in part the basis for concluding any agreement or contract whatsoever or for undertaking any liabilities whatsoever. Moreover, this presentation does not represent a recommendation to invest in the securities of KGHM.

Neither KGHM nor any of its subsidiaries shall be held liable for the results of any decisions taken based on or utilizing the information contained in this presentation or arising from its contents. The market-related information contained within this presentation was partially prepared on the basis of data arising from those third parties mentioned in this presentation. Furthermore, certain declarations contained in this presentation may be of a forward-looking nature – in particular, such declarations may be in the nature of projections, developed based on actual assumptions, reflecting known and unknown types of risk as well as a certain level of uncertainty. The actual results, achievements and events which occur in future may significantly differ from the data directly contained or understood to be contained within this presentation.

In no case whatsoever should the information contained within this presentation be considered as a clear or understood declaration, or as any type of assertion whatsoever by KGHM or persons acting in its behalf. Neither KGHM nor any of its subsidiaries are required or obligated to update this presentation or to provide its users with any additional information whatsoever. KGHM furthermore hereby notifies the users of this presentation, that the sole reliable source of data on its financial results, forecasts, events and company indicators are the current and periodic reports published by KGHM in performance of the informational obligations arising from Polish law.

Please consider the environment before printing this document. All of our investor presentations are available at the corporate website https://kghm.com/en/investors/results-center/presentations. The last printed results presentation of the KGHM Group was the Q4 and full year 2019 presentation.



Intellectual Property Rights

All rights reserved. All content on this presentation of the KGHM are protected by copyright and other protective laws.

The presentation and the trademarks, service marks and logos on the presentation are owned by or licensed to KGHM, and are subject to copyright, trademark and other intellectual property rights under Polish, EU and foreign laws and international conventions. KGHM content, includes, without limitation, all text, databases, photographs, images, designs, graphics, written and other materials that appear as part of the presentation. All KGHM graphics, logos, designs, headers, scripts and service names are registered trademarks or trade dress of KGHM in Poland and/or other countries. Company's trademarks and trade dress may not be used, including as part of trademarks and/or as part of domain names, in connection with any product or service in any manner that is likely to cause confusion, and may not be copied, imitated, or used, in whole or in part, without the prior written permission of KGHM.

KGHM content on the presentation is provided for personal use only and may not be use used, copied, reproduced, distributed, transmitted, displayed, sold, licensed, or otherwise exploited for any other purposes whatsoever without the prior written consent of KGHM.

The users agree not to change or delete any ownership notices from materials downloaded or printed from the presentation. Provided that users are eligible to use the presentation, they are granted a limited (personal, non-transferable, non-sublicensable and revocable) license to access and use the presentation and the company content and to download or print a copy of any portion of the company content to which they have properly gained access solely for their intended purpose. This limited use does not constitute a waiver of any of KGHM's rights to the content and presentation. KGHM reserves the right to monitor use and to alter or revoke this license at any time and for any reason.

Unauthorized use of the content may constitute a breach of copyright, trademark or other intellectual property laws and may subject users to criminal or civil charges and penalties.



Agenda



1. Strategy of the KGHM Polska Miedź S.A. Group



2. KGHM's commitments towards the environment and climate



3. Key issues and execution of main targets



4. Production results of the KGHM Group by segment



5. Financial results of the KGHM Group



6. Advancement of development initiatives

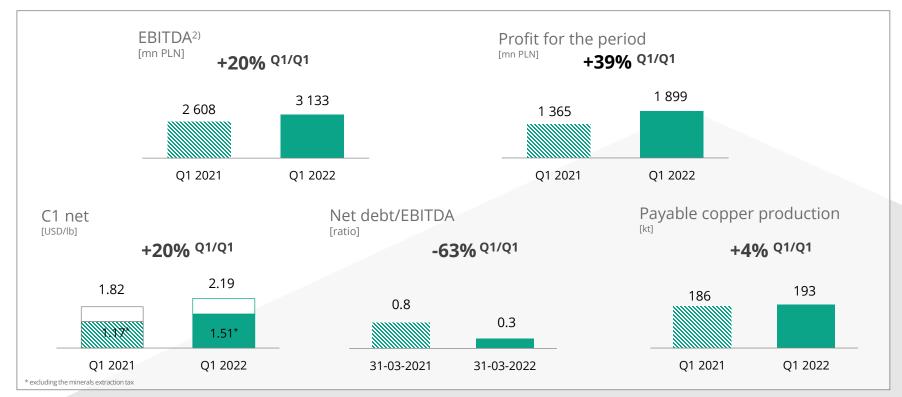


7. Supporting slides – KGHM Polska Miedź S.A.



Summation of the first quarter in the KGHM Group

Selected key statistics in Q1 2022¹⁾





²⁾ Sum of segments; adjusted EBITDA = EBITDA (profit/(loss) on sales + depreciation/amortisation) adjusted by impairment losses on non-current assets



Aid for Ukraine



- More than 250 refugees found a peaceful home in housing paid for by KGHM
- 140 overnight places in Spa centers
- Subsidising of over 40 places with board for refugees taken in by local governments



- Transport of refugees to housing points in the voivodeship and around the country
- Transports of medical supplies to hospitals in Ukraine
- Transport of donations from local collections to the Polish-Ukrainian border



- Free, warm meals for thousands of refugees at the Central Train Station in Warsaw
- Tens of thousands of liters of bottled water sent to the Polish-Ukrainian border
- Hundreds of beds, sets of bed linen and quilts along with cosmetics provided to local government points for refugees
- Shoes and other donations provided from local collections to Ukraine



- Medical, psychological and legal aid as well as translation assistance
- Teaching of Polish, free lessons and classes for children
- Hundreds of volunteers engaged in various activities
- Questionnaires developed along with an assistance activities base in the Copper Belt
- Cooperation with local governments, other companies and institutions on behalf of refugees









Key elements of the Strategy advanced in the first quarter of 2022



Flexibility

- Continuation of the Strategic Program Hybrid Legnica Smelter and Refinery, work on adaptation documentation for the Scrap Turnover Base
- Continuation of work aimed at building a 2nd Upcast line at the Cedynia Wire Rod Plant
- Continuation of exploration projects in Poland and development of projects in the international assets
- Continuation of R&D projects under the CuBR venture as well as the Implementation Doctorates Program
- Actions related to the "CuValley Hack" Hackathon under the Dolina Miedziowa (Copper Valley) program
- Continuation of the KGHM Group's financial flexibility (basing the KGHM Group's financing structure on long-term instruments, optimisation of the receivables recovery period and the payables payment period)



Efficiency

- Stable copper production from the domestic assets (mined production 114.4 kt; metallurgical production 151.1 kt)
- Stable payable copper production from the international assets (Sierra Gorda 23.9 kt (55%); Robinson 14.3 kt; Carlota 1.2 kt; Franke 2.3 kt; Sudbury Basin 0.4 kt)
- Continuation of the Deposit Access Program (sinking of GG-1 shaft, selection of contractor to build the GG-2 shaft)
- Continued development of the Żelazny Most Tailings Storage Facility (99.5% of physical work on the Southern Quarter completed and 81% of physical work on building the Tailings Segregation and Compacting Station)
- Preparations for the maintenance shutdown of the Głogów II Copper Smelter and Refinery
- R&D initiatives to enhance the efficiency of KGHM's core production business
- Continued advancement of projects subsidised under the Horizon Europe and KIC Raw Materials Programs
- Advancement of actions involving intellectual property (protection of trademarks and inventions)
- Continued financial stability of the KGHM Group (centralisation of the process of acquiring financial instruments of a guarantee nature, effective management of market and credit risk in the KGHM Group)



Ecology, safety and sustainable development

- Continuation of the Program to adapt the Company's production installations to BAT conclusions for the nonferrous metals industry and to restrict emissions of arsenic (BATAs)
- Continuation of the Occupational Health and Safety Program (LTIFR: 3.94; TRIR: 0.2)
- Development of IT tools supporting R&D management and the safe collection and transfer of knowledge in the KGHM Group



- E-industry
- Continuation of projects aimed at automatisation of production in the Mining Divisions of KGHM (including the advancement of initiatives related to testing electric, battery-powered mining machinery)
- Continued digital transformation under the KGHM 4.0 Program

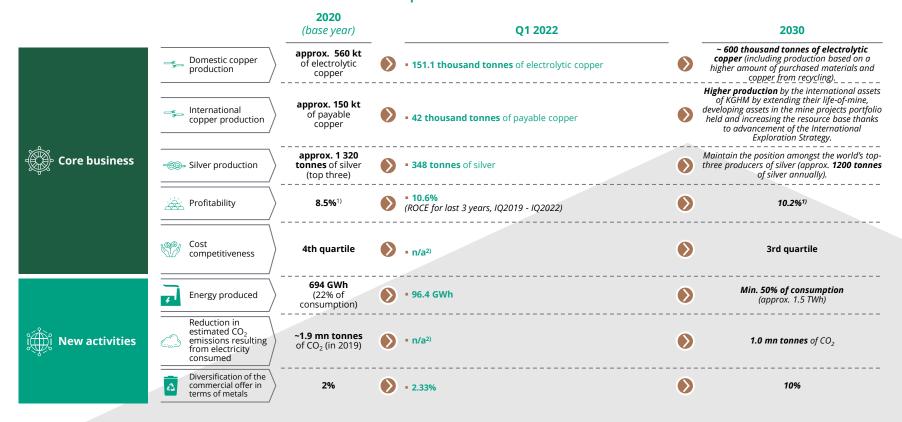


- Energy
- Actions undertaken related to increasing Energy production from own sources, including RES: development of solar energy, wind power, including offshore; development of hydrogen technology and nuclear power (SMRs)
- 12.75% of KGHM's need for electrical power was supplied by its own internal sources

The Company is currently engaged in operationalising the Strategy, and following its completion data will be presented through the prism of the Strategy's new pillars.

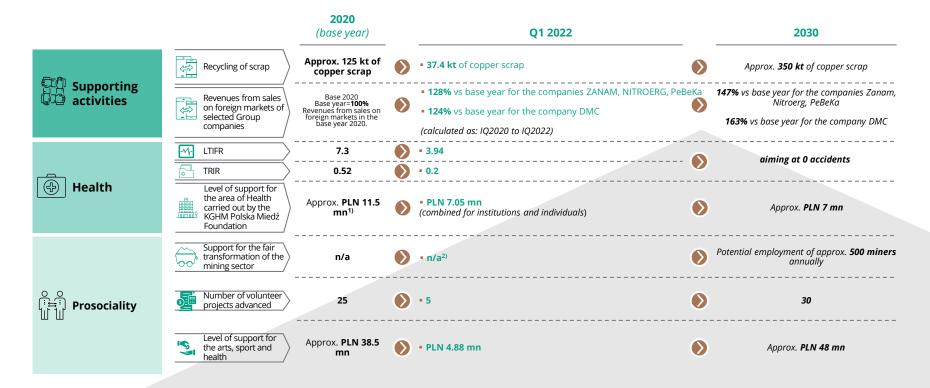


Key performance indicators for the updated Strategy of the KGHM Group for the years 2022-2030 – advancement in the first quarter of 2022





Key performance indicators for the updated Strategy of the KGHM Group for the years 2022-2030 – advancement in the first quarter of 2022







Climate neutrality by 2050

Achieving climate neutrality by 2050 is the overriding goal of the Climate Policy of KGHM Polska Miedź S.A. Intermediate goal – the reduction of total Scope 1 and Scope 2 emissions by 2030 by 30%¹⁾



Main goals of decarbonisation:

- Reduce indirect emissions (Scope 2):
 - Develop internal zero-emission and low-emission sources
 - Improve energy efficiency in the production divisions and enhance the efficiency of technological processes
 - Purchase RES energy under PPA contracts
- 2 Gradually reduce direct emissions (Scope 1):
 - Admixture of hydrogen in technological processes
 - Initial implementation of electromobility projects

Reduction goals for the entire KGHM Group will be announced at the latest in the first half of 2023

Main goals of decarbonisation:

- 1 Total reduction of indirect emissions (Scope 2):
 - Power and heat solely from zero-emission sources (mainly conversion to internal zero-emission sources)
- Maximum reduction of direct emissions (Scope 1):
 - Hydrogen technology
 - Electromobility
 - Implementation of advanced production technology
 - Utilisation of CCU and CCS technology²⁾
- Potential offset of other emissions

Details regarding capital expenditures on actions to restrict greenhouse gas emissions will be included and announced as part of the Decarbonisation Program of the KGHM Group



KGHM is a key element in global energy transformation



Restrictive climate policy

Access to copper and precious metals is a critical component if the plan to achieve climate neutrality by 2050 by the largest western economies is to succeed



Rapid development of RES and EV markets

Technologies used by the renewable Energy market and by the electric vehicles sector are far more metals-intensive than the traditional power and transportation sectors



Access to cost-efficient resources

Easily-accessible resources of metals, located in safe jurisictions, are rapidly being exhausted; KGHM is the sole copper producer from its own mined resources on a large scale within the European Union



KGHM – substantial competitive advantages



Largest mined copper producer in Europe, largest silver mine in the world



The highest corporate governance standards, in a safe jurisdiction (European Union)



A European leader in implementing efficient, low-emissions energy technologies



Access to copper resources in Poland and Chile, guaranteeing stable production





Summation of the first quarter of 2022 in the KGHM Group

Main macroeconomic factors and aspects of the Group compared to Q1 2021

Macroeconomic environment¹⁾

+18%

Copper price

-8%

Silver price

+9%

Stronger USD vs the PLN

Production and C1 cost

+4%

Copper production

+13%

Silver production

+20%

C1 cost

Financial results

+33%

increase in revenues to PLN 8 993 mn

+20%

increase in EBITDA²⁾ to PLN 3 133 mn



Macroeconomic data – average for the period

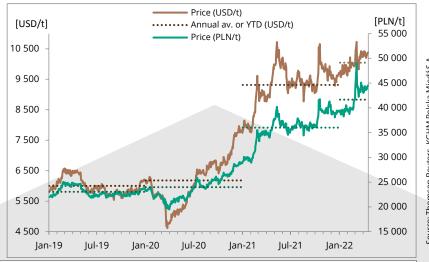
Adjusted EBITDA

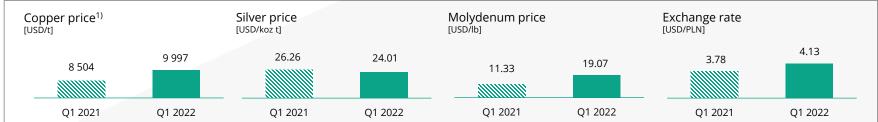
Macroeconomic environment

Commodities and currencies prices

On 7th March, copper prices in Q1 2022 reached the historic record of 10 730 USD/t, with an average price of 9 997 USD/t. The greatest impact on the metal's price was from Russia's aggression against Ukraine.

- The average price of copper in the first quarter of 2022 was more than 17% higher than in the corresponding period of 2021, while the average silver price in the first quarter of 2022 fell by more than 8% in the same corresponding period
- The average annual price of molybdenum in the first quarter of 2021 was
 68% higher compared to the average recorded in Q1 2021
- The average price of copper in PLN in Q1 2022 was the highest in history and amounted to over PLN 41 thousand, or 29% higher than in Q1 2021, with a weakening of the PLN to the USD by approx. 9%







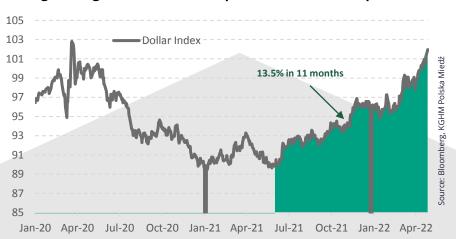
Precious metals prices in the first quarter of 2022

In the first quarter of 2022 precious metals prices were under pressure from Russia's aggression against Ukraine

The war's first days saw investors flee from risky assets towards safer ones, like precious metals



A counterpoint to the aversion to risk in the markets was the strengthening of the USD, which put a brake on silver price rises



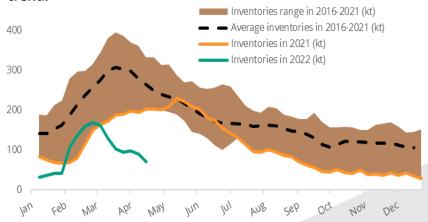
- The average gold price in the first quarter of 2022 was 1 877 USD/oz and was 4.5% higher than the average price in the corresponding period of 2021. The average silver price in the first quarter amounted to 24 USD/oz and was lower by more than 8%
- The prices of silver and gold expressed in PLN were higher than in the first quarter of 2021 due to the strengthening of the USD versus the PLN. The average silver price in the first quarter expressed in PLN was 0.2%, and gold 14.2% higher than in the corresponding period of 2021
- The USD strengthened versus the basket of currencies in recent months. The strength of the USD expressed in the dollar index, calculated as the average trade-weighted USD exchange rate to other currencies, rose by nearly 14% from June 2021



In official Shanghai warehouses, copper inventories fell to another minimum

In the first quarter of 2022 the energy commodities index rose by 45%, and industrial metals by 23%

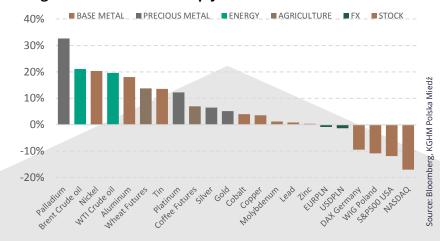
In Q1 2022 copper inventories on the Shanghai market fell to levels unseen in years and have diverged from the seasonal trend.



Low copper inventories on the Chinese market indicate wider problems with availability of the red metal than the model of the last 6 years would suggest

The most likely reason for the collapse in inventories in March 2022 are the continuing problems with the copper cathodes supply chain due to the lockdown in Shanghai. The restrictions in imports led to a greater use of material from exchange warehouses

Commodities prices shot up in Q1 2022, while share prices on global markets fell sharply.



- The Bloomberg commodities index reached its highest level in 6 years
- The rise in commodities prices in the first quarter was caused by fears about problems with raw materials availability (in particular crude oil) as a result of the war started by Russia and the sanctions imposed on that country
- On the energy commodities market oil prices rose by 20%, while the European natural gas price for 1-month delivery rose by 37%

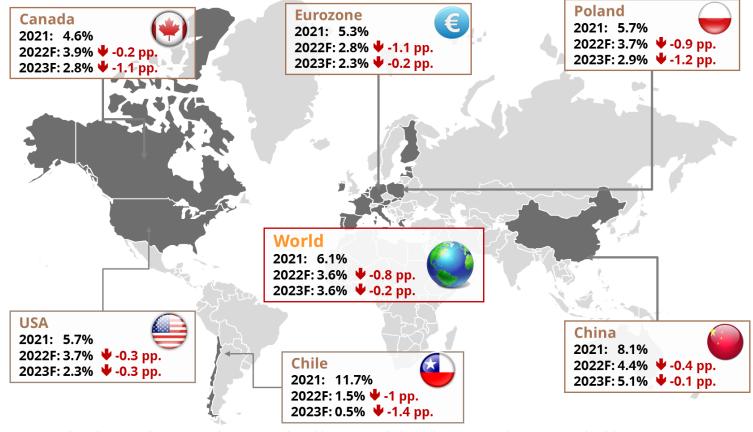
Investor sentiment in the first quarter of 2022 deteriorated as a result of Russia's aggression against Ukraine and continued Covid-19 flare-ups in China

- In the United States and Europe the Purchasing Managers' Index (PMI) readings were only slightly lower compared to the end of 2021, compared to a larger decrease in Asian indices
- Chinese PMI fell below 50, which separates the expected future improvement from expected deterioration
- Sentiment in Russia fell as a result of the war instigated by Putin and the sanctions imposed on Russia

- SCHUILL	-110 111 1			a3 a			ic wai		gatet		utilli				13 1111	posci		\u33ic										
	Dec-19	Jan-20		Mar-20	Apr-20	May-20	Jun-20			Sep-20		Nov-20			Feb-21		Apr-21	May-21	Jun-21		Aug-21	Sep-21		Nov-21	Dec-21	-	Feb-22	
USA (ISM)	47.9	51.4	50.3	49.1	41.6	43.5	52.4	53.9	55.4	55.4	58.8	57.3	60.5	59.4	60.9	63.7	60.6	61.6	60.9	59.9	59.7	60.5	60.8	60.6	58.8	57.6	58.6	57.
USA (PMI)	52.4	51.9	50.7	48.5	36.1	39.8	49.8	50.9	53.1	53.2	53.4	56.7	57.1	59.2	58.6	59.1	60.5	62.1	62.1	63.4	61.1	60.7	58.4	58.3	57.7	55.5	57.3	58.
Canada	50.4	50.6	51.8	46.1	33.0	40.6	47.8	52.9	55.1	56.0	55.5	55.8	57.9	54.4	54.8	58.5	57.2	57.0	56.5	56.2	57.2	57.0	57.7	57.2	56.5	56.2	56.6	58.
Mexico	47.1	49.0	50.0	47.9	35.0	38.3	38.6	40.4	41.3	42.1	43.6	43.7	42.4	43.0	44.2	45.6	48.4	47.6	48.8	49.6	47.1	48.6	49.3	49.4	49.4	46.1	48.0	49.
Brazil	50.2	51.0	52.3	48.4	36.0	38.3	51.6	58.2	64.7	64.9	66.7	64.0	61.5	56.5	58.4	52.8	52.3	53.7	56.4	56.7	53.6	54.4	51.7	49.8	49.8	47.8	49.6	52.:
Eurozone	46.3	47.9	49.2	44.5	33.4	39.4	47.4	51.8	51.7	53.7	54.8	53.8	55.2	54.8	57.9	62.5	62.9	63.1	63.4	62.8	61.4	58.6	58.3	58.4	58.0	58.7	58.2	56.
Germany	43.7	45.3	48.0	45.4	34.5	36.6	45.2	51.0	52.2	56.4	58.2	57.8	58.3	57.1	60.7	66.6	66.2	64.4	65.1	65.9	62.6	58.4	57.8	57.4	57.4	59.8	58.4	56.
France	50.4	51.1	49.8	43.2	31.5	40.6	52.3	52.4	49.8	51.2	51.3	49.6	51.1	51.6	56.1	59.3	58.9	59.4	59.0	58.0	57.5	55.0	53.6	55.9	55.6	55.5	57.2	54.
Italy	46.2	48.9	48.7	40.3	31.1	45.4	47.5	51.9	53.1	53.2	53.8	51.5	52.8	55.1	56.9	59.8	60.7	62.3	62.2	60.3	60.9	59.7	61.1	62.8	62.0	58.3	58.3	55.
Spain	47.4	48.5	50.4	45.7	30.8	38.3	49.0	53.5	49.9	50.8	52.5	49.8	51.0	49.3	52.9	56.9	57.7	59.4	60.4	59.0	59.5	58.1	57.4	57.1	56.2	56.2	56.9	54.
Netherlands	48.3	49.9	52.9	50.5	41.3	40.5	45.2	47.9	52.3	52.5	50.4	54.4	58.2	58.8	59.6	64.7	67.2	69.4	68.8	67.4	65.8	62.0	62.5	60.7	58.7	60.1	60.6	58.
Austria	46.0	49.2	50.2	45.8	31.6	40.4	46.5	52.8	51.0	51.7	54.0	51.7	53.5	54.2	58.3	63.4	64.7	66.4	67.0	63.9	61.8	62.8	60.6	58.1	58.7	61.5	58.4	59.
Ireland	49.5	51.4	51.2	45.1	36.0	39.2	51.0	57.3	52.3	50.0	50.3	52.2	57.2	51.8	52.0	57.1	60.8	64.1	64.0	63.3	62.8	60.3	62.1	59.9	58.3	59.4	57.8	59.
UK	47.5	50.0	51.7	47.8	32.6	40.7	50.1	53.3	55.2	54.1	53.7	55.6	57.5	54.1	55.1	58.9	60.9	65.6	63.9	60.4	60.3	57.1	57.8	58.1	57.9	57.3	58.0	55.
Greece	53.9	54.4	56.2	42.5	29.5	41.1	49.4	48.6	49.4	50.0	48.7	42.3	46.9	50.0	49.4	51.8	54.4	58.0	58.6	57.4	59.3	58.4	58.9	58.8	59.0	57.9	57.8	54.0
Poland	48.0	47.4	48.2	42.4	31.9	40.6	47.2	52.8	50.6	50.8	50.8	50.8	51.7	51.9	53.4	54.3	53.7	57.2	59.4	57.6	56.0	53.4	53.8	54.4	56.1	54.5	54.7	52.
Czech Rep.	43.6	45.2	46.5	41.3	35.1	39.6	44.9	47.0	49.1	50.7	51.9	53.9	57.0	57.0	56.5	58.0	58.9	61.8	62.7	62.0	61.0	58.0	55.1	57.1	59.1	59.0	56.5	54.
Turkey	49.5	51.3	52.4	48.1	33.4	40.9	53.9	56.9	54.3	52.8	53.9	51.4	50.8	54.4	51.7	52.6	50.4	49.3	51.3	54.0	54.1	52.5	51.2	52.0	52.1	50.5	50.4	49.
Russia	47.5	47.9	48.2	47.5	31.3	36.2	49.4	48.4	51.1	48.9	46.9	46.3	49.7	50.9	51.5	51.1	50.4	51.9	49.2	47.5	46.5	49.8	51.6	51.7	51.6	51.8	48.6	44.1
Asia	50.5	50.9	43.7	50.0	42.0	42.6	47.4	48.7	50.6	51.7	52.4	52.5	52.7	52.6	52.4	53.0	53.0	51.8	50.8	51.0	50.5	51.0	51.8	52.5	52.2	52.0	51.8	51.
China (Caixin)	51.5	51.1	40.3	50.1	49.4	50.7	51.2	52.8	53.1	53.0	53.6	54.9	53.0	51.5	50.9	50.6	51.9	52.0	51.3	50.3	49.2	50.0	50.6	49.9	50.9	49.1	50.4	48.
China	50.2	50.0	35.7	52.0	50.8	50.6	50.9	51.1	51.0	51.5	51.4	52.1	51.9	51.3	50.6	51.9	51.1	51.0	50.9	50.4	50.1	49.6	49.2	50.1	50.3	50.1	50.2	49.
Japan	48.4	48.8	47.8	44.8	41.9	38.4	40.1	45.2	47.2	47.7	48.7	49.0	50.0	49.8	51.4	52.7	53.6	53.0	52.4	53.0	52.7	51.5	53.2	54.5	54.3	55.4	52.7	54.
India	52.7	55.3	54.5	51.8	27.4	30.8	47.2	46.0	52.0	56.8	58.9	56.3	56.4	57.7	57.5	55.4	55.5	50.8	48.1	55.3	52.3	53.7	55.9	57.6	55.5	54.0	54.9	54.
Indonesia	49.5	49.3	51.9	45.3	27.5	28.6	39.1	46.9	50.8	47.2	47.8	50.6	51.3	52.2	50.9	53.2	54.6	55.3	53.5	40.1	43.7	52.2	57.2	53.9	53.5	53.7	51.2	51.
Malaysia	50.0	48.8	48.5	48.4	31.3	45.6	51.0	50.0	49.3	49.0	48.5	48.4	49.1	48.9	47.7	49.9	53.9	51.3	39.9	40.1	43.4	48.1	52.2	52.3	52.8	50.5	50.9	49.
Taiwan	50.8	51.8	49.9	50.4	42.2	41.9	46.2	50.6	52.2	55.2	55.1	56.9	59.4	60.2	60.4	60.8	62.4	62.0	57.6	59.7	58.5	54.7	55.2	54.9	55.5	55.1	54.3	54.
Thailand	51.2	49.6	49.7	46.4	35.8	41.3	42.5	45.3	50.0	49.6	51.1	50.7	52.3	48.5	47.2	49.2	49.7	46.4	48.9	48.0	48.5	49.1	51.5	51.4	50.3	52.4	52.8	51.
South Korea	50.1	49.8	48.7	44.2	41.6	41.3	43.4	46.9	48.5	49.8	51.2	52.9	52.9	53.2	55.3	55.3	54.6	53.7	53.9	53.0	51.2	52.4	50.2	50.9	51.9	52.8	53.8	51.



Economic growth forecast of the IMF from April 2022





Key production indicators

Q1 2022

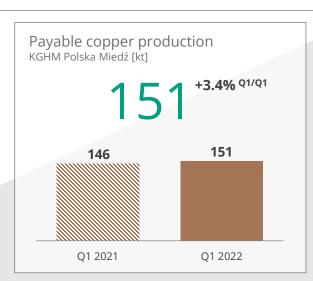
Payable copper production by the KGHM Group higher by 4% (Q/Q)

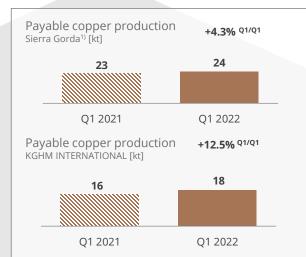
193 +49 [kt]

+4% Q1/Q1

 KGHM Polska Miedź – higher availability of purchased copper-bearing materials and higher availability of production lines

- Sierra Gorda higher recovery and higher throughput
- KGHM INTERNATIONAL LTD. higher production, mainly due to increased production by the Robinson mine







Key financial indicators of the KGHM Group

Q1 2022

20% higher adjusted EBITDA of the KGHM Group vs Q1 2021

Higher adjusted EBITDA compared to Q1 2021 (+PLN 525 mn; +20%), of which by segment:

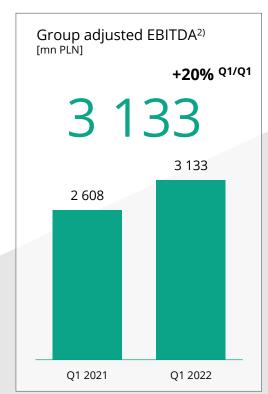
- KGHM Polska Miedź +PLN 249 mn higher copper prices
- Sierra Gorda¹⁾ +PLN 178 mn mainly higher revenues from copper sales due to higher prices and a higher sales volume
- KGHM INTERNATIONAL +PLN 123 mn higher copper prices and control of costs

Higher Group revenues

Impact of higher metals prices

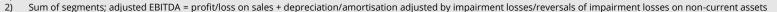
Higher Group profit for the period

 Higher profit for the period by PLN 534 mn (+39%) mainly due to a higher operating profit



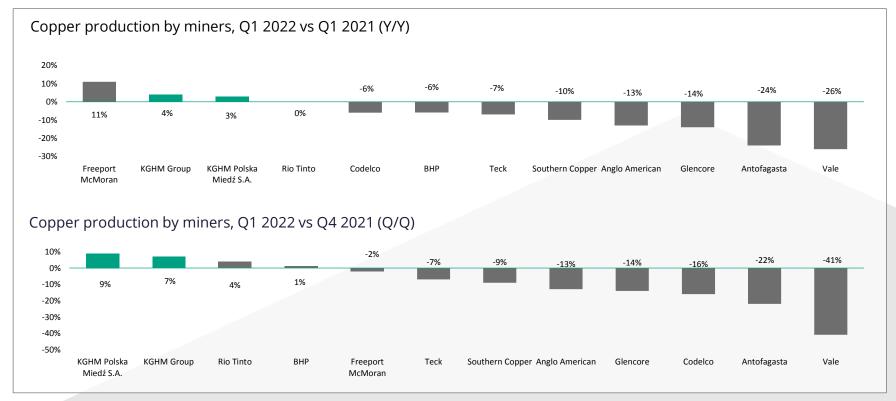


On a 55% basis





The production of miners in Q1 2022





The financial situation of the KGHM Group remains stable and safe

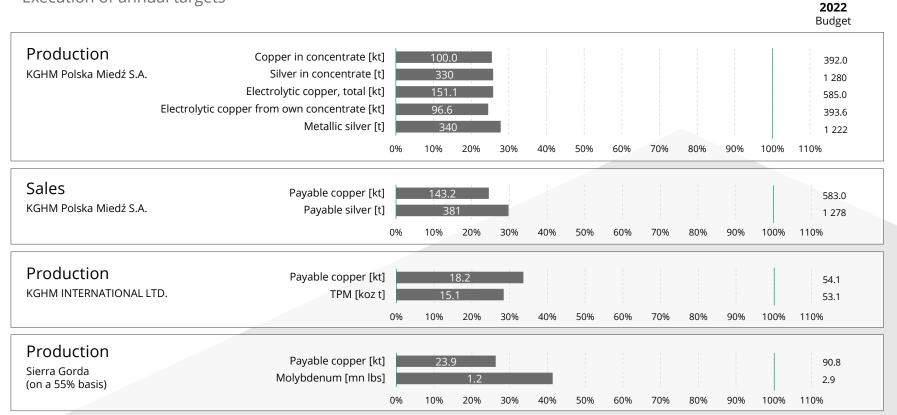


- Sum of costs of extraction, floatation and metallurgical processing per cathode, together with support functions and cathode selling costs, adjusted by the value of inventories of half-finished products and work in progress, less the value of anode slimes and divided by the volume of electrolytic copper production from own concentrates
- 2) Capital expenditures excluding costs of borrowing, leasing per IFRS 16 unrelated with an investment project and development work uncompleted; Other expenditures acquisition of shares and investment certificates of subsidiaries and associates and loans granted
- 3) Adjusted EBITDA for 12 months, to the end of the reporting period, excluding EBITDA of the joint venture Sierra Gorda S.C.M.
- Level of net debt/EBITDA ≤ 2 related to the Financial Liquidity Policy adopted by the Company and is not part of the budget assumptions of KGHM for 2022



Group production and sales in Q1 2022

Execution of annual targets



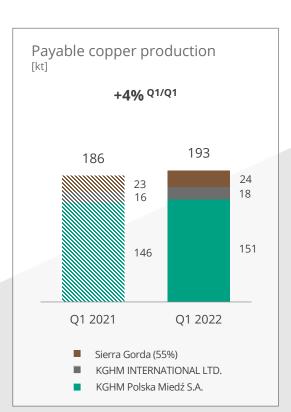


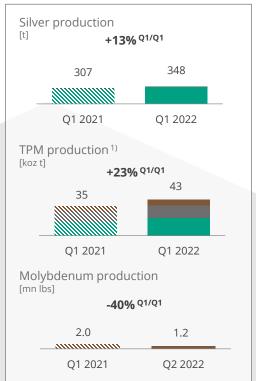


Metals production

KGHM Group

- Higher copper production:
 - by KGHM Polska Miedź S.A. higher availability of purchased copper-bearing materials and higher availability of production lines
 - by KGHM INTERNATIONAL LTD. due to higher production by the Robinson mine
 - by the Sierra Gorda mine due to higher recovery and throughput
- Higher silver production by KGHM Polska Miedź
- Higher TPM production by KGHM Polska Miedź, KGHM INTERNATIONAL LTD.
- Lower molybdenum production by Sierra Gorda (extraction of ore with lower Mo content despite higher recovery), which was not offset by higher production by the Robinson mine (extraction of ore with higher Mo content)

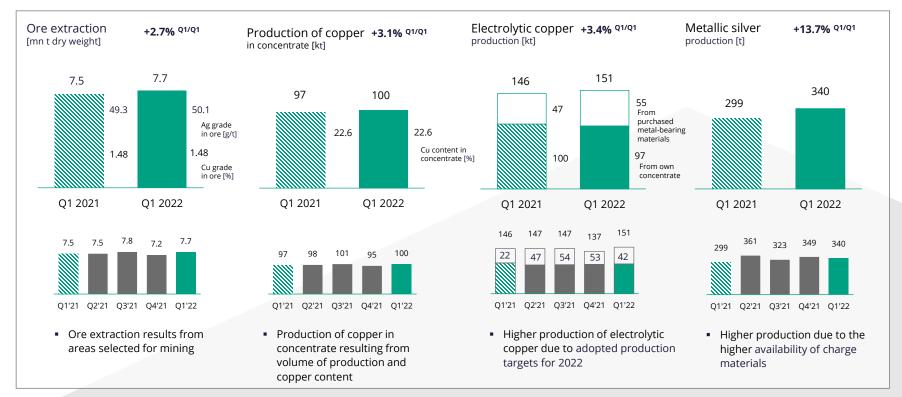






Production results

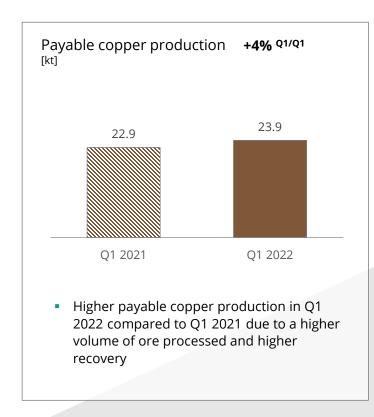
KGHM Polska Miedź S.A.

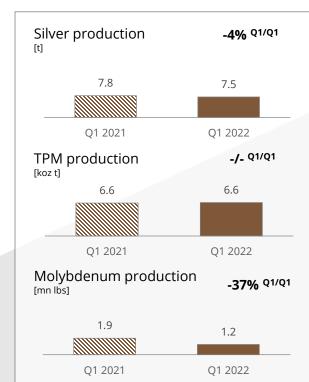




Production results

Sierra Gorda¹⁾



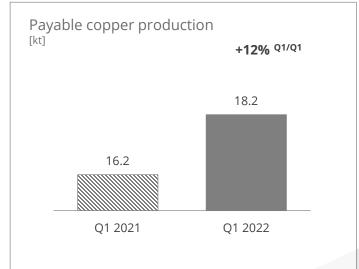


- The volume of precious metals production derived from the content of these metals in mined ore
- The decrease in molybdenum production was due to extraction from areas with lower molybdenum content compared to ore mined in the prior year, partially offset by higher metal recovery and the higher volume of ore processed

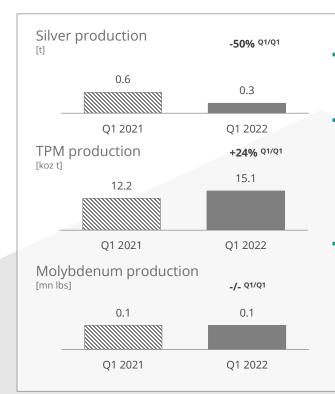


Production results

KGHM INTERNATIONAL LTD.



 Higher production by the Robinson mine (mining of higher-grade ore and higher recovery) had a positive impact on the production results of KGHM INTERNATIONAL LTD. in Q1 2022.



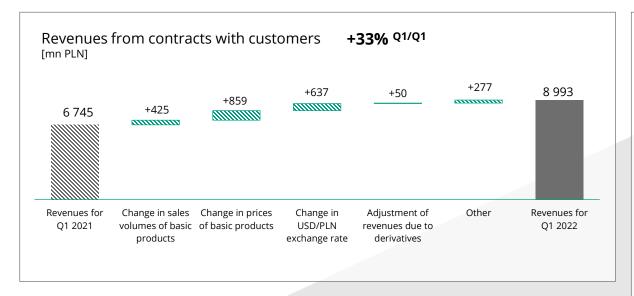
- Higher silver production by the Sudbury Basin due to higher silver content in ore
- Higher gold production by the Robinson mine (higher gold content in mined ore and higher recovery) offset lower TPM production by the Sudbury Basin (lower TPM content in ore)
- No change Q/Q in molybdenum production by the Robinson mine





Group sales revenue

Q1 2022



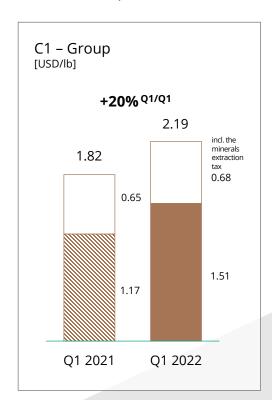
 Higher revenues by PLN 2 248 mn (+33%) versus Q1 2021 due to higher prices for basic products, a more favourable USD/PLN exchange rate and higher sales volumes

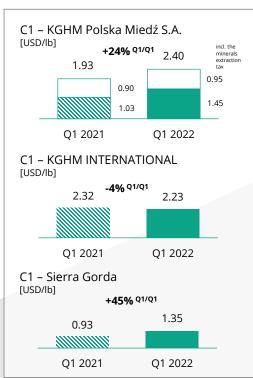




C1 unit cost¹⁾

KGHM Group



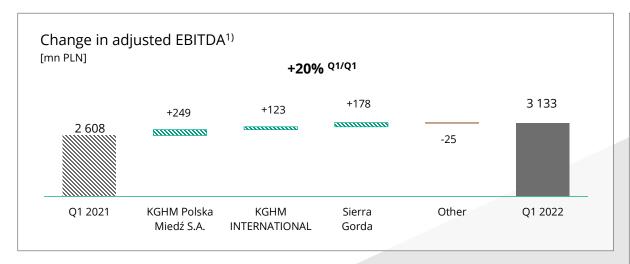


- The increase in C1 cost in KGHM Polska Miedź by 24% versus Q1 2021 was due to higher expenses by nature, a lower valuation of byproducts and and a higher minerals extraction tax charge
- The decrease in C1 by 4% in KGHM INTERNATIONAL versus Q1 2021 was mainly due to the Robinson mine, mainly as a result of higher offset from the sale of gold due to its higher price
- The increase in C1 cost in Sierra Gorda by 45% compared to the prior year was due to higher costs of energy, fuels and materials (higher prices) with a lower volume of molybdenum produced (lower offset from sales of associated metals)

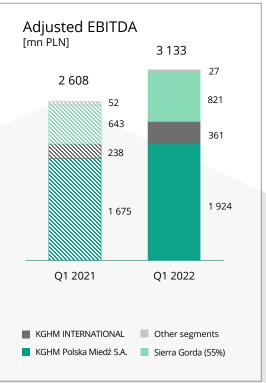


Operating results

KGHM Group



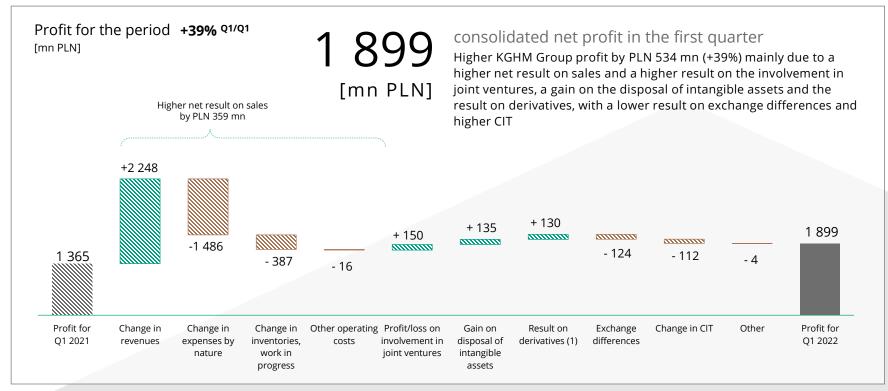
Higher adjusted EBITDA versus Q1 2021 by PLN 525 million mainly due to higher metals prices and a more favourable USD/PLN exchange rate.





Financial results

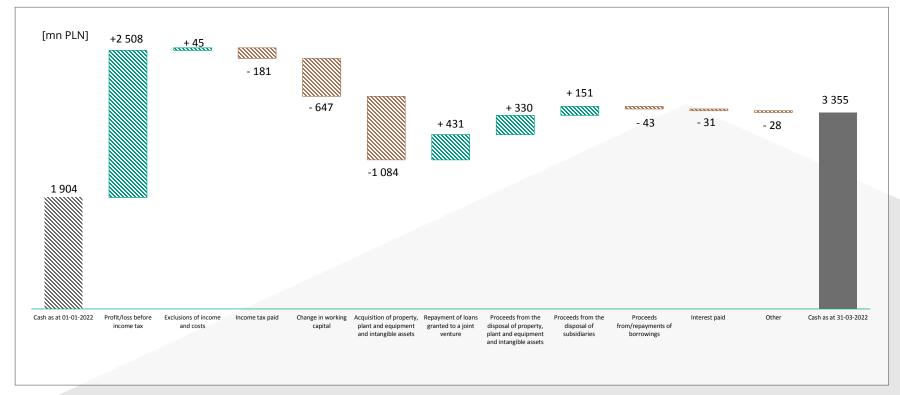
KGHM Group





Cash flow

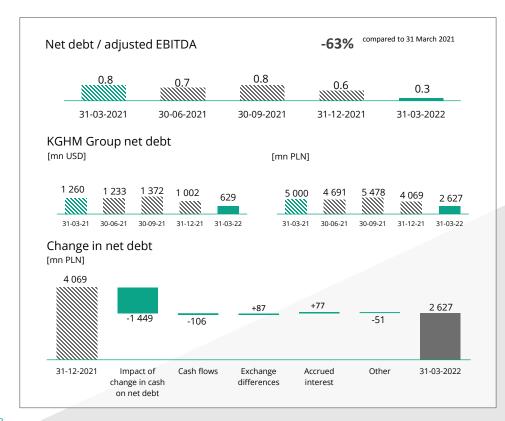
KGHM Group





Net debt of the KGHM Group

As at the end of Q1 2022



Main factors affecting net debt in 2022

Increases in debt

- Cash expenditures on property, plant and equipment (PLN 1 084 mn)
- The minerals extraction tax (PLN 844 mn)
- Change in inventories (higher by PLN 476 mn)
- Change in trade and other receivables (higher by PLN 415 mn)
- Negative exchange differences (an increase in PLN-denominated debt by PLN 91 mn)
- Borrowing costs recognised in cash flow (PLN 31 mn)

Decreases in debt

- Positive cash flow from operating activities, excluding the change in working capital and the minerals extraction tax (PLN 3 027 mn)
- Change in trade and other payables, incl. trade liabilities transferred to the factor (higher by PLN 432 mn)
- Proceeds from repaid loans (PLN 431 mn)
- Proceeds from the sale of the Oxide project to Sierra Gorda SCM (PLN 324 mn)
- Disposal of subsidiaries (PLN 151 mn)

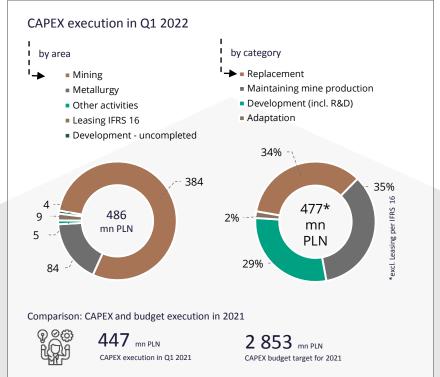




A rationale and responsible investment program

Capital expenditures by KGHM Polska Miedź S.A. in Q1 2022

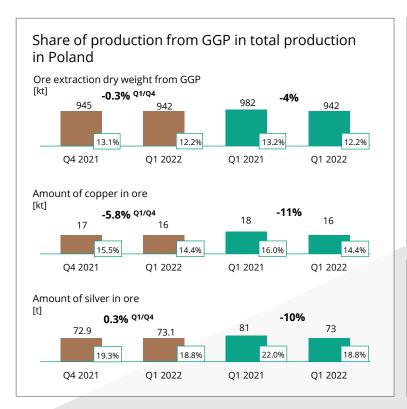


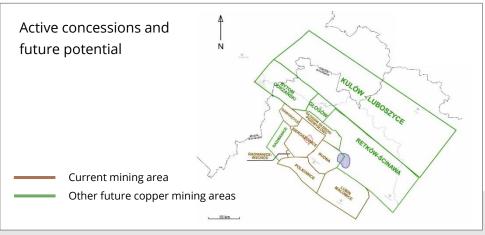




Role of Deep Głogów (GGP) in maintaining output in Poland

Deposit access program in KGHM's concessioned areas





Ore extraction, as well as the amounts of copper and silver in ore, quarter to quarter (Q1 2022/Q4 2021) in the GGP region remained at similar levels.

The lower extraction in Q1 2022 compared to Q1 2021 (-4%) was due to increased, required work in barren rock.





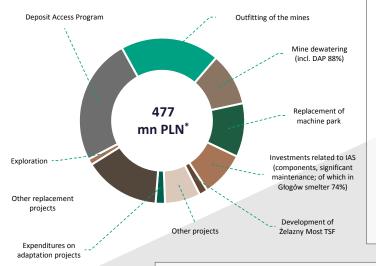


% Share of GGP

CAPEX execution in key projects

Deposit Access Program

- GG-1 shaft sunk to 1 313.7 m
- GG-2 "Odra" shaft work advanced on the shaft site drillholes. Planned completion of drilling – 30.12.2022
- "Retków" shaft an understanding with the Gmina (Municipality) of Grębocice is being prepared
- 10.3 km of tunneling were excavated 94% of plan
- Power and other projects (UiUGO SW-4) understandings reached and negotiations conducted under individual agreements regarding:
 - work on electrical and telecommunications projects as well as on automated and control equipment.
 - construction of underground water pumps with reservoirs and requisite technical infrastructure (at the surface)
 - The purchase, supply, transport, assembly and start-up of 9 high-pressure pumping units in the high-pressure pumps chamber
- Central Air Cooling System in January 2022 the Central Air Cooling Networks of the Polkowice-Sieroszowice and Rudna mines were connected, enabling cooling of the T/W-169 region with with the newly-built ice water feeder no. 1 powered by the PSK GG-1 unit; preparations commenced for testing; handover continues



Maintenance shutdown of the Głogów II Copper Smelter and Refinery after four years of operations

- Prefabrications received and equipment delivered, greater detailing of working plan, audits conducted and meetings to verify preparedness to commence the shutdown, as well as advanced prefabrications of individual equipment. Technology to conduct and organise the work agreed
- 128 agreements were signed for investment, maintenance and servicing work and for preparing prefabrications. Contracts for spare parts needed to conduct the shutdown were signed
- The planned shutdown of the flash furnace for the maintenance shutdown occured on 24 April 2022. The shutdown is planned to last 78 days. The final length of the shutdown will be determined up to three weeks from the date it commences and the technical condition of the equipment and installations after four years of work is assessed

Program to adapt the technological installations to BAT Conclusions

- Głogów Copper Smelter and Refinery:
- the project to build an installation to remove particulates from gases arising during the draining of smelted copper and slag from flash furnace II was settled and completed
- start-up commenced on installations to reduce impurities in process gases from the convertor furnaces and from the Dörschel furnaces in the Lead Unit
- Legnica Copper Smelter and Refinery:
- start-up commenced on the installation to remove particulates containing mercury and arsenic from process gases of the SOLINOX installation – the process of technological start-up is underway as regards the electrofilters, start-up commenced on the calomel installation

Development of Żelazny Most Tailings Storage Facility

- Completion of Stages 1, 2 & 3 of construction of the Southern Quarter. Operating permit received. Amendments
 to the task "Construction of power and water infrastructure" are being introduced
- Continuation of work on the Tailings Segregation and Thickening Station 81% completed. The following are
 completed: assembly of the production-related part of the Station, internal installations: water-effluents,
 ventilation for the hall and the power building. Work continues on developing infrastructure in the vicinity of the
 station
- The process of large-grain tailings segregation and thickening is underway for the purpose of deposition in the Southern Quarter
- The deposition of thickened (de-watered) tailings enables the return (i.e. re-utilisation) of significant amounts of water into processing and around 5-times less water needing to be stored in the Southern Quarter



Energy Development Program, including RES

Actions in Q1 2022



Development of energy generation, including RES:

- Actions are underway to obtain permits and administrative decisions along with design work to build the Obora Sandpit and HM Głogów
 I-III* sites,
- Analyses of the impact of connecting the HM Głogów I-III solar power plant to the distribution network of KGHM Polska Miedź S.A. were prepared,
- Preparatory work continues to commence construction of the solar power plant at the Cedynia Wire Rod Plant,
- Preparatory work continues on a concept for building two additional solar power plants on terrain belonging to the Divisions of KGHM Polska Miedź S.A.,
- The Company participated in proceedings involving the voicing of opinions on municipals plans and impact studies and on land use directions aimed at enabling the construction of a RES installation on terrain belonging to KGHM Polska Miedź S.A.,
- A Memorandum of Understanding was entered into with the company Total Energies Renewables SAS aimed at the joint advancement of a
 project to build offshore wind farms in the Baltic Sea, dependant on obtaining a favourable decision by the Minister of Infrastructure
 regarding the granting of permits to raise artificial islands,
- A structure was prepared in terms of acquiring external energy generation sources,
- On 14 February 2022 KGHM signed an agreement with the company NuScale Power, LLC (a supplier of nuclear technology) for preliminary
 work (an Early Works Agreement), as the first step in the process of implementing SMR technology in the business activities of the KGHM
 Group,
- In January 2022, KGHM Polska Miedź S.A. became a signer of a "Sector Agreement for the development of hydrogen power in Poland", advanced under the patronage of the Minister of Climate and Environment of the Republic of Poland. At the end of February KGHM became one of the initiators of the newly-founded Lower Silesia Hydrogen Association. Under these agreements, work is underway to identify potential partners or contractors for the first, experimental implementations of hydrogen technology in the Company's core production business.



Energy security

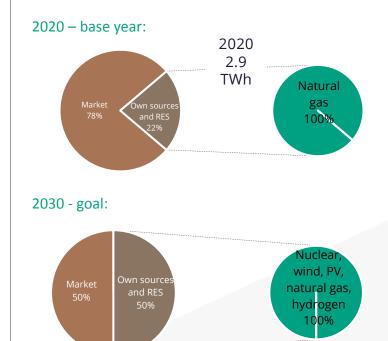
 The CCGT gas-steam blocks provided energy security as regards power supply in the case of a blackout, and steam heat for internal purposes of the core production business

*The numerical designation HM Głogów I-III refers to the plot numbers



By 2030 the increase in share of RES will lead to a substantial reduction in CO₂ emissions

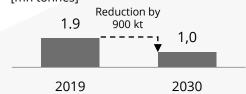
Share of power source in supplies to KGHM Polska Miedź S.A.



2021:

Own generation sources covered 18.70% of KGHM's total power needs in 2021.

Estimated CO2 emissions due to electricity consumption
[mn tonnes]



Implementation of the "Development of Energy generation, incl. RES" Program alongside changes in the national energy system structure will enable the avoidance of approx. 900 kt of CO2 annually



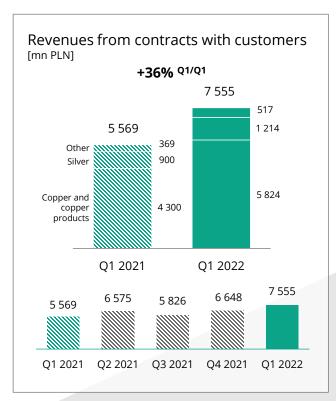
100% of electricity to be generated by RES in the Sierra Gorda mine from 2023





Sales revenue

KGHM Polska Miedź S.A.



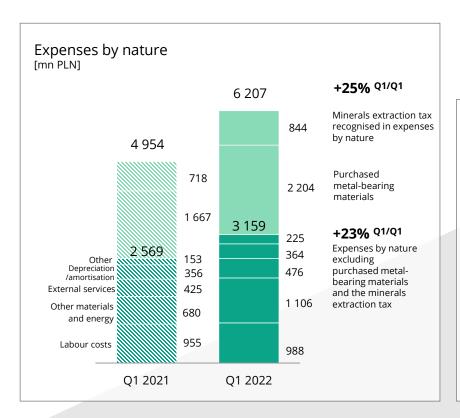
Higher revenues from contracts with customers by PLN 1 986 million (+36%) in Q1 2022 compared to Q1 2021 due to higher metals prices, a more favourable exchange rate and a higher sales volume





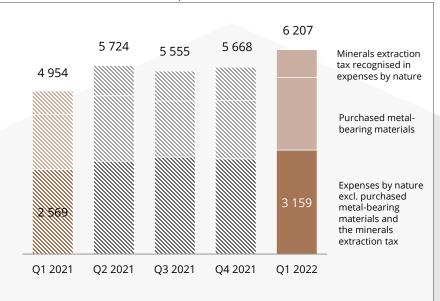
Expenses by nature

KGHM Polska Miedź S.A.



Expenses by nature higher by PLN 1 253 million Q1/Q1

(of which PLN 663 mn due to purchased metal-bearing materials and the minerals extraction tax)



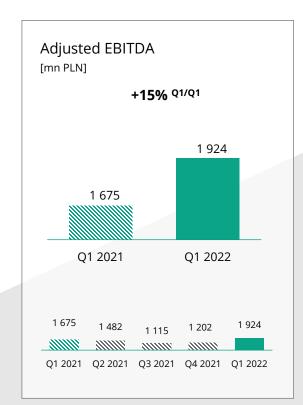


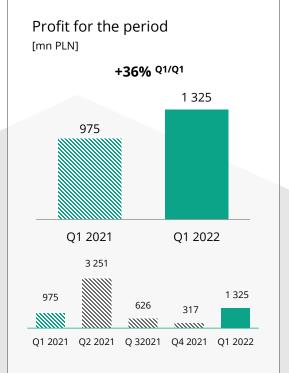
EBITDA and profit for the period

KGHM Polska Miedź S.A.

Higher EBITDA, higher net profit

- EBITDA higher by 15% versus
 Q1 2021
- Higher net profit by PLN 350 mn (+36%) versus Q1 2021 mainly due to more favourable macroeconomic conditions (higher operating profit)

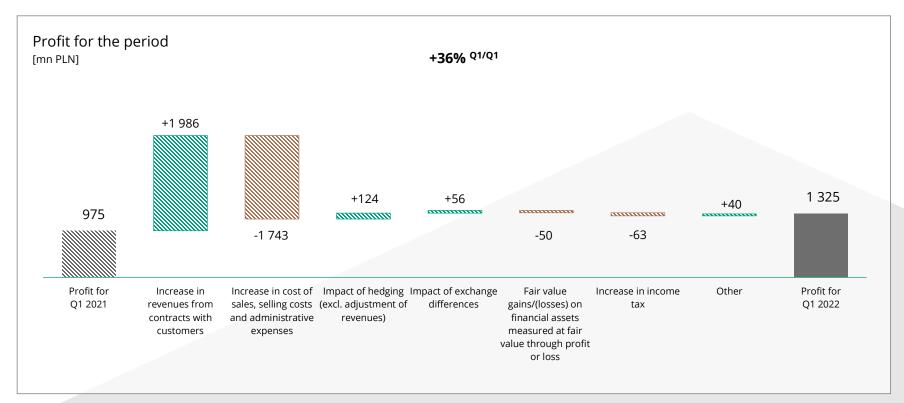






Profit for the period

KGHM Polska Miedź S.A.

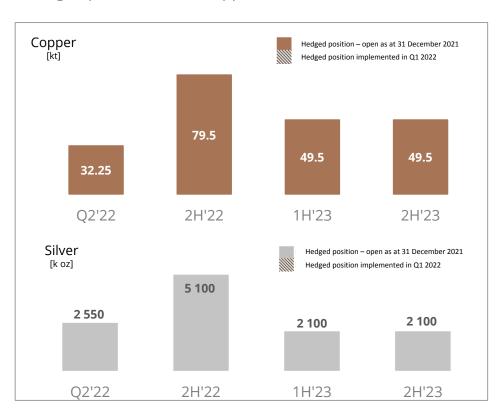




* excludes embedded instruments

Market risk management

Hedged position on the copper and silver markets (as at 31 March 2022)



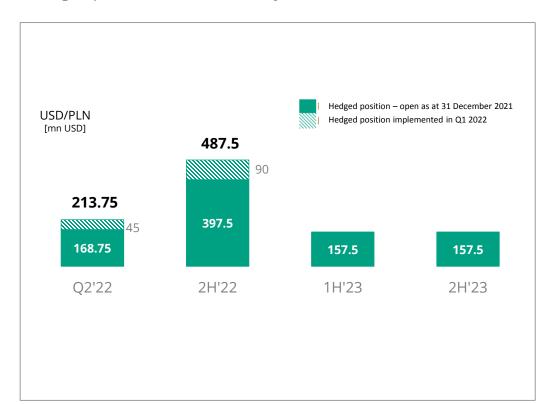
At the end of Q1 2022 the Parent Entity recorded a result on derivatives* and hedges in the amount of -PLN 269 million:

- -PLN 216 million adjusted revenues from contracts with customers (transactions settled to 31 March 2022),
- PLN 53 million decreased the result on other operating activities.
- The fair value of open derivatives in KGHM Polska Miedź S.A.
 as at 31 March 2022 amounted to -PLN 1 557 million*
- The revaluation reserve on cash flow hedging instruments as at 31 March 2022 amounted to -PLN 1 952 million
- In Q1 2022 the Parent Entity did not enter into derivatives transactions on the copper and silver markets



Market risk management

Hedged positions on the currency market (as at 31March 2022)



In Q1 2022 transactions were implemented on the forward currency market:

- Put options were bought to hedge USD 135 million in planned revenues from sales, with maturities from April to December 2022
- In Q1 2022 the Parent Entity did not enter into transactions hedging forward interest rates
- As at 31 March 2022 the Parent Entity held open CIRS (Cross Currency Interest Rate Swap) transactions for the notional amount of PLN 2 billion

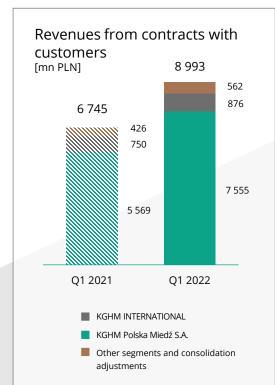


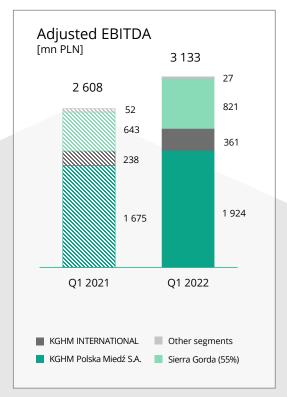
Revenues and EBITDA in Q1 2022

KGHM Group and operating segments

Higher adjusted EBITDA compared to Q1 2021 by PLN 525 million, mainly due to higher metals prices and a more favourable USD/PLN exchange rate

- KGHM Group (+PLN 525 mn, +20%)
- KGHM Polska Miedź S.A. (+PLN 249 mn, +15%)
- Sierra Gorda
 (+PLN 178 mn, +28%)
- KGHM INTERNATIONAL (+PLN 123 mn, +52%)









Thank you

Investor Relations Department

https://kghm.com/en/investors

ir@kghm.com

+48 76 74 78 280

Follow us in social media

